

# STANDARD BUILDING REPORT STANDARD TIMBER PEST REPORT COMPLIANCE REPORT ENERGY EFFICIENCY RATING

OF

24 Inglewood Street GUNGAHLIN ACT, 2912

FOR

Hai Wei

Our Ref: 19428

Date: 27/03/2015

Unit 9 Corner of Scollay Street and Reed Street North, Greenway ACT 2900		Phone	61669700
PO Box 1547 Tuggeranong ACT 2901		Fax	61669799
Home Reports PTY LTD TRADING as Rapid Reports - ACTNOW INSPECT	ABN 89 168 796 594	actnowinspe	ect.com.au



# TAX INVOICE

Date	27 Mar 2015	
Invoice Number	19428	
Customer	Hai Wei	
Building Inspection Reports for	24 Inglewood Street, GUNGAHLIN, ACT, 2912	
	Sub Total	\$409.09
	GST for Invoice	\$40.91
	Total for Invoice	\$450.00

<sup>\*</sup> The EER is complimentary in the Full 4 in 1 Report Package

PAID IN FULL - THANKYOU

Unit 9 Corner of Scollay Street and Reed Street North, Greenway ACT 2900		Phone	61669700
PO Box 1547 Tuggeranong ACT 2901		Fax	61669799
Home Reports PTY LTD TRADING as Rapid Reports - ACTNOW INSPECT	ABN 89 168 796 594	actnowins	pect.com.au

# Conclusion

Details of the Inspection	
Prepared For	Hai Wei
Reference Number	19428
Property Address	24 Inglewood Street, GUNGAHLIN, ACT, 2912
Wall Construction	Brick Veneer Walls
Internal Wall Construction	Timber Framed Walls
Floor Construction	Concrete Slab on Ground
Roof Covering	Concrete Roof Tiles
Accredited Inspector	Nathan Smith
Date of the Inspection	26 <sup>th</sup> of Match 2015
Time of the Inspection	10.00am
Weather conditions at the time of	Dry
Inspection	
Recent weather conditions	Dry
Building tenancy	Vacant
The scope of the inspection was	The Building and the property within 30 meters of the building subject
to cover	to inspection
The areas inspected were	The Building Interior, The Building Exterior, The Roof Void Space, The
	Roof Exterior, The Site
Building furnished	No
Number of Bedrooms	Four
Bathrooms	One and one Ensuite
House Size (approximately)	Residence = 156.6 m <sup>2</sup>
	Garage = 38.54 m <sup>2</sup>
Block Size (approximately)	468 m²
Building Report	Average - The overall condition is consistent with dwellings of
	approximately the same age and construction. There will be areas or
	items requiring some repair or maintenance.
Timber Pest Inspection	No active termites (live specimens) evident on the day of inspection
Compliance Report	There are no unapproved structures that require approval.
Energy Efficiency Rating	4.5 stars
Please Note	This conclusion should only be read in conjunction with the full reports
	and is designed as a quick reference only

Unit 9 Corner of Scollay Street and Reed Street North, Greenway ACT 2900		Phone	61669700
PO Box 1547 Tuggeranong ACT 2901		Fax	61669799
Home Reports PTY LTD TRADING as Rapid Reports - ACTNOW INSPECT	ABN 89 168 796 594	actnowins	pect.com.au



## COMPLIANCE CERTIFICATE

24 Inglewood Street

**GUNGAHLIN** 

ACT 2912

SECTION: 168 BLOCK: 12 GUNGAHLIN

This is a pre-purchase compliance report with regard to approval of any alterations to the property as requested. The building file was retrieved from ACT Building, Electrical and Plumbing Control Office (ACTPLA). The documents are passed on to yourselves together with the report as follows.

The following Certificates of Occupancy were provided and are attached.

BUILDING WORKS	CERTIFICATE	DATE	APPROVED PLANS
New Standard Residence	02796N1C1	17 Sep 2002	02796/A

#### The following documents are enclosed

- Residential Conveyancing Enquiry
- Building File Index
- Survey Plan / Certificate
- Drainage Plan
- Certificates as listed above
- Plans as listed above

There are no unapproved structures that require approval.

Ref: 19428 4 Copyright 2015



# **REGIONAL OBSERVATIONS**

In accord with AS4349.1-2007 minor defects are not reported unless they are arising directly from a Major Defect.

**Acceptance Criteria:** The building shall be compared with a building that was constructed in accordance with the generally accepted practice at the time of construction and which has been maintained such that there has been no significant loss of strength and serviceability. The following tables provide a detailed breakdown of the areas we have inspected in the property

Kitchen/Family Area	
Ceiling	Structurally sound
Cornice	Good condition
Walls	Structurally sound
Kitchen Floor	Tiles in good condition
Family floor	Tiles in good condition
Sink	Good condition
Splashback	Tiles in good condition
Bench top	Good condition
Top cupboards	Good condition
Bottom cupboards	Good
Door and door furniture to rear	Glass sliding door - good
Door to front entrance	Good condition
Door to passageway	Cavity sliding door - good
Windows	Good condition
Architraves	Good condition
Skirting	Good condition

Lounge/Dining Area	
Ceiling	Structurally sound
Cornice	Good condition
Walls	Structurally sound
Lounge floor	Carpet
Dining floor	Carpet
Windows	Good condition
Architraves	Good condition
Skirting	Good condition

Ref: 19428 5 Copyright 2015



Front Entrance Area	
Ceiling	Structurally sound
Cornice	Previous patching evident over door to garage
Walls	Structurally sound
Floor	Tiles in good condition
Front Door & Door furniture	Good condition
Architraves	Good condition
Skirting	Good condition

Passageway to bedroom	
Ceiling	Structurally sound
Cornice	Good condition
Walls	Structurally sound
Floor	Carpet
Architraves	Good condition
Skirting	Good condition

Bedroom One	
Ceiling	Structurally sound
Cornice	Good
Walls	Linings distorted over door to ensuite
Floor	Carpet
Door & Door Furniture	Good
Window	Good condition
Architraves	Good
Skirting	Good
Robe	walk in robe is in good condition

Ref: 19428 6 Copyright 2015



Ensuite	
Ceiling	Structurally sound
Cornice	Good
Walls	Structurally sound
Wall Tiles	Good condition
Shower wall tiles	Good condition
Shower floor	Tiles in good condition
Shower screen	Good condition
Ensuite floor	Tiles in good condition
Basin	Good
Splashback tiles	Good
Mirror	Good condition
Vanity cupboard	Good
Pan and cistern	Good condition
Door & Door furniture	Good
Window	Good
Architraves	Good

Bedroom Two	
Location	Adjacent Bedroom 1
Ceiling	Structurally sound
Walls	Structurally sound
Cornice	Good
Floor	Carpet
Door & Door Furniture	Good
Window	Good condition
Architraves	Good
Skirting	Good
Robe	Two door robe - Good

Bedroom Three	
Location	Adjacent Laundry
Cornice	Good
Ceiling	Structurally sound
Walls	Structurally sound
Floor	Carpet
Door & Door furniture	Good
Window	Good
Architraves	Good condition
Skirting	Good
Robe	Two door robe - Good

Ref: 19428 7 Copyright 2015



Bedroom Four	
Location	Adjacent Garage
Cornice	Good
Ceiling	Structurally sound
Walls	Structurally sound
Floor	Carpet
Door & Door furniture	Good
Window	Good
Architraves	Good condition
Skirting	Good condition
Robe	Two door robe – good condition

Main Bathroom	
Ceiling	Structurally sound
Cornice	Good
Walls	Structurally sound
Wall tiles	Good condition
Shower wall tiles	Good condition
Shower floor	Tiles in good condition
Shower screen	Good condition
Bathroom floor	Tiles in good condition
Floor Waste	Note - a water test on the floor has not been carried out to determine
	correct falls to the floor waste
Basin	Good
Splashback tiles	Good
Vanity cupboards	Very functional
Bath	Good condition
Bath splashback tiles	Good
Bath side tiles	Good
Door and door furniture	Good
Window	Good condition
Mirror	Good
Architraves	Good

Ref: 19428 8 Copyright 2015



Toilet	
Ceiling	Structurally sound
Cornice	Good
Walls	Structurally sound
Floor	Tiles in good condition
Door and door furniture	Good condition
Window	Good
Pan and Cistern	Very functional
Architraves	Good
Skirting	Good

Laundry	
Ceiling	Structurally sound
Cornice	Good
Walls	Structurally sound
Floor	Tiles in good condition
Tub	Good condition
Rear exit door & Door furniture	Good
Door and door furniture	Good
Window	Good
Architraves	Good
Skirting	Good
Laundry cupboard	Good

Roof Void Space	
Roof structure	Standard truss roof - Good
Insulation	Thermal insulated ceiling - approx. 150mm thick
Full inspection was limited by	Insulation, Ducting and Crawl space
Note	Inspection over the eaves was restricted due to the low pitch and
	construction allowing only a limited visual inspection. Clearance within
	sections of the roof was too low to allow bodily access. This allows only
	a limited visual inspection from a distance to be carried out. Insulation
	is present in the roof cavity. This restricted the inspection of some
	roofing timbers. Removal of the insulation is outside the scope or this
	report. Damage and or defects may be present and not detected in
	areas

Ref: 19428 9 Copyright 2015



Timber pergola	
Batons	Good condition
Rafters	Good condition
Beams	Good condition
Columns	Good condition
Under	Concrete
Does the structure exceed 25M2	No
Does the structure exceed 3	No
meters in height	
Does the structure exceed the	No
gutter line of the house	
Are there any structural members	No
spanning over 4 meters	
Overall Condition	The structure is in good condition

Garage	
Entrance doors	Panel lift door - Good
Walls	Structurally sound
Ceiling	Structurally sound
Cornice	Good
Concrete floor	Appears serviceable
Rear exit door	Good
Internal access door	Good

#### Exterior

- Concrete Driveway in good condition
- Front garden is neat and tidy complimenting the house
- Rear garden is neat and tidy complimenting the house
- Gardens will be easily maintained
- Timber fencing inspection to most of the fencing was not possible due to vegetation

Ref: 19428 10 Copyright 2015



Roof Exterior	
Roof Covering	Tiles in good condition
Ridges	Good - however minor re-pointing required
Gutters	Appear serviceable
Downpipes	Appear serviceable
Valleys	Good condition
Eaves	Good condition
Facia	Good condition
Note	This is an opinion of the general quality and condition of the roofing material on the day of inspection. The inspector cannot and does not offer an opinion or warranty as to whether the roof leaks or may be subject to future leakage. The only way to determine whether a roof is absolutely water tight is to make observations during prolonged rainfall.

Electrical and Plumbing	
Electrical	All electrical wiring, meter-box and appliances need to be checked by a
	qualified electrician. The checking of any electrical item is outside the scope of this report.
Plumbing	All plumbing needs to be inspected and reported on by a plumber. Its
	recommended that a licensed plumber be consulted for further advice.

Smoke detectors	
Note	Australian Standard 3786 – Advises that Smoke detectors are required
	for all buildings where people sleep. It is recommended that an
	electrician be consulted to advise on those installed or install these
	detectors.

Brickwork – inspection limited by zero allotment at right side				
Brickwork	There was no cracking evident on the day of inspection			

Inspectors opinion of the Overall Condition of the Building						
Average	Average - The overall condition is consistent with dwellings of					
	approximately the same age and construction. There will be areas or					
	items requiring some repair or maintenance.					

Ref: 19428 11 Copyright 2015



# IMPORTANT INFORMATION REGARDING THE SCOPE AND LIMITATIONS OF THE INSPECTION AND THIS REPORT

#### **SCOPE OF THE REPORT:**

This report complies with Australian Standard AS 4349.1- 2007 Inspection of Buildings Part 1: Pre-Purchase inspections – Residential buildings – Appendix "C"

This is a visual inspection only limited to the areas and sections of the property fully accessible and visible to the Inspector on the date of Inspection.

**The Purpose of the Inspection:** The purpose of the inspection is to provide advice to a prospective purchaser or other interested party regarding the condition of the property at the time of the inspection. The advice is limited to the reporting of the condition of the Building Elements in accord with Appendix C AS4349.1-2007.

**The Scope of the Inspection:** The inspection comprised a visual assessment of the property to identify major defects and to form an opinion regarding the general condition of the property at the time of inspection. An estimate of the cost of rectification of defects is outside the scope of the Standard and therefore does not form part of this report.

#### TERMINOLOGY:

The Definitions of the Terms (Good), (Reasonable) & (Poor) below apply to DEFECTS associated with individual items or specific areas:

Good/Good condition	The item or area inspected appears to be in Serviceable and/or Sound Condition without any significant visible defects at the time of inspection
Reasonable/Very Functional	The item or area inspected shows minor defects, minor damage or wear and tear and may require repairs or maintenance
Poor	The item or area inspected requires significant repairs or replacement and may be in a badly neglected state due to age or lack of maintenance or deterioration or not finished to an acceptable standard of workmanship

The Definitions (Above Average), (Average) and (Below Average) relate to the inspectors opinion of the Overall Condition of the Building: **Definitions** 

ABOVE AVERAGE	The overall condition is above that consistent with dwellings of approximately the same age and construction.
	Most items and areas are well maintained and show a reasonable standard of workmanship when compared
	with building of similar age and construction.
AVERAGE	The overall condition is consistent with dwellings of approximately the same age and construction. There will
	be areas or items requiring some repair or maintenance.
BELOW AVERAGE	The Building and its parts show some significant defects and/or very poor non- tradesman like workmanship
	and/or long term neglect and/or defects requiring major repairs or reconstruction of major building elements.

Ref: 19428 12 Copyright 2015



#### Other Inspections and Reports Required:

It is Strongly Recommended that the following Inspections and Reports be obtained prior to any decision to purchase the Property, so that the purchaser can be well equipped to make an informed decision. These Inspections and Reports fall outside the guidelines for a Standard Property Report as specified in AS4349.1-2007 and are excluded from this Report.

Asbestos Inspection	Electrical Inspection	Plumbing Inspection
Mould Inspection	Mechanical Services	Drainage Inspection
Alarm/Intercom/Data Systems	Appliances Inspection	Airconditioning Inspection
Durability of Exposed Surfaces	Structural (Engineer)	Gasfitting Inspection
Estimating Report	Hydrualics Inspection	Swimming Pool Inspection
Garage Door Mechanical	Hazards Inspection	Fire/Chimney Inspection

**Important Information** Any person who relies upon the contents of this report does so acknowledging that the following clauses, which define the Scope and Limitations of the inspection, form an integral part of the report.

This Report does not and cannot make comment upon: defects that may have been concealed; the assessment or detection of defects (including rising damp and leaks) which may be subject to the prevailing weather conditions; whether or not services have been used for some time prior to the inspection and whether this will affect the detection of leaks or other defects (eg. In the case of shower enclosures the absence of any dampness at the time of the inspection does not necessarily mean that the enclosure will not leak); the presence or absence of timber pests; gas-fittings; common property areas; environmental concerns; the proximity of the property to flight paths, railways, or busy traffic; noise levels; health and safety issues; heritage concerns; security concerns; fire protection; site drainage (apart from surface water drainage); swimming pools and spas (non-structural); detection and identification of illegal building work; detection and identification of illegal plumbing work; durability of exposed finishes; neighbourhood problems; document analysis; electrical installation; any matters that are solely regulated by statute; any area(s) or item(s) that could not be inspected by the consultant.

Accordingly this Report is not a guarantee that defects and/or damage does not exist in any inaccessible or partly inaccessible areas or sections of the property. (NB Such matters may upon request be covered under the terms of a Special-purpose Property Report.)

Mould (Mildew and Non-Wood Decay Fungi) Disclaimer: Mildew and non wood decay fungi is commonly known as Mould. However, Mould and their spores may cause health problems or allergic reactions such as asthma and dermatitis in some people. No inspection for Mould was carried out at the property and no report on the presence or absence of Mould is provided. If in the course of the Inspection, Mould happened to be noticed it may be noted in the Additional Comments section of the report. If Mould is noted as present within the property or if you notice Mould and you are concerned as to the possible health risk resulting from its presence then you should seek advice from your local Council, State or Commonwealth Government Health Department or a qualified expert such as an Industry Hygienist.

Estimating Disclaimer: Any estimates provided in this report are merely opinions of possible costs that could be encountered, based on the knowledge and experience of the inspector, and are not estimates in the sense of being a calculation of the likely costs to be incurred. The estimates are NOT a guarantee or quotation for work to be carried out. The actual cost is ultimately dependent upon the materials used, standard of work carried out, and what a contractor is prepared to do the work for. It is recommended in ALL instances that multiple independent quotes are sourced prior to any work being carried out. The inspector accepts no liability for any estimates provided throughout this report.

#### IMPORTANT DISCLAIMER

(a) **DISCLAIMER OF LIABILITY TO THIRD PARTIES**: We will not be liable for any loss, damage, cost or expense, whatsoever, suffered or incurred by any Person other than You in connection with the use of the Inspection Report provided pursuant to this agreement by that Person for any purpose or in any way, including the use of this report for any purpose connected with the sale, purchase, or use of the Property or the giving of security over the Property, to the extent permissible by law. The only Person to whom We may be liable and to whom losses arising in contract or tort sustained may be payable by Us is the Client named on the face page of this Agreement

Note: In the ACT under the Civil Law (Sale of Residential Property) Act 2003 and Civil Law (Sale of Residential Property) Regulations 2004 the report resulting from this inspection may be passed to the purchaser as part of the sale process providing it is carried out not more than three months prior to listing and is not more than six months old.

(b) Limited Liability to a Purchaser within the Australian Capital Territory only: Within the Australian Capital Territory (ACT) and in accordance with the ACT Civil Law (Sale of Residential Property) Act 2003 and Regulations, a copy of the Report may be attached to the Contract for Sale

NB. No reliance may be placed on the report for any contract entered into more than six months after the date of inspection.

WARNING: The Purchaser is advised that this Report reflects the condition of the property existing at the time of the inspection (Inspection Date) and may not reflect the current state. It is, therefore, very strongly recommended that you promptly arrange for another inspection and report in accordance with Australian Standard AS4349.1 to be carried out prior to the expiration of the 'Cooling off Period' and settlement.

Ref: 19428 13 Copyright 2015



**DISCLAIMER OF LIABILITY:** No Liability shall be accepted on an account of failure of the Report to notify any problems in the area(s) or section(s) of the subject property physically inaccessible for inspection, or to which access for Inspection is denied by or to the Inspector (including but not limited to or any area(s) or section(s) so specified by the Report).

#### Terms on which this report was prepared

Service - As requested by the Client, the inspection carried out by the Building Consultant ("the Consultant") was a "Standard Property Report".

Purpose of inspection - The purpose of this inspection is to provide advice to the Client regarding the condition of the Building & Site at the time of inspection.

Scope of inspection - This Report only covers or deals with any evidence of: Structural Damage; Conditions Conducive to Structural Damage; any Major Defect in the condition of Secondary Elements and Finishing Elements; collective (but not individual) Minor Defects; and any Serious Safety Hazard discernible at the time of inspection. The inspection is limited to the Readily Accessible Areas of the Building & Site and is based on a visual examination of surface work (excluding furniture and stored items), and the carrying out of Tests.

Acceptance criteria - The building was compared with a building that was constructed in accordance with the generally accepted practice at the time of construction and which has been maintained such that there has been no significant loss of strength and serviceability.

Unless noted in "Special Conditions or Instructions", the Report assumes that the existing use of the building will continue.

This Report only records the observations and conclusions of the Consultant about the readily observable state of the property at the time of inspection. The Report therefore cannot deal with:

- (a) possible concealment of defects, including but not limited to, defects concealed by lack of accessibility, obstructions such as furniture, wall linings and floor coverings, or by applied finishes such as render and paint; an
- (b) undetectable or latent defects, including but not limited to, defects that may not be apparent at the time of inspection due to seasonal changes, recent or prevailing weather conditions, and whether or not services have been used some time prior to the inspection being carried out.

These matters outlined above in (a) & (b) are excluded from consideration in this Report.

If the Client has any doubt about the purpose, scope and acceptance criteria on which the Report was based please discuss your concerns with the Consultant on receipt of the Report.

The Client acknowledges that, unless stated otherwise, the Client as a matter of urgency should implement any recommendation or advice given in this Report.

#### **LIMITATIONS** - The Client acknowledges:

'Visual only' inspections are not recommended. A visual only inspection may be of limited use to the Client. In addition to a visual inspection, to thoroughly inspect the Readily Accessible Areas of the property requires the Consultant to carry out whenever necessary appropriate Tests

This Report does not include the inspection and assessment of items or matters outside the scope of the requested inspection and report. Other items or matters may be the subject of a Special-Purpose Inspection Report, which is adequately specified (see Exclusions below). This Report does not include the inspection and assessment of items or matters that do not fall within the Consultant's direct expertise.

The inspection only covered the Readily Accessible Areas of the property. The inspection did not include areas, which were inaccessible, not readily accessible or obstructed at the time of inspection. Obstructions are defined as any condition or physical limitation which inhibits or prevents inspection and may include – but are not limited to – roofing, fixed ceilings, wall linings, floor coverings, fixtures, fittings, furniture, clothes, stored articles/materials, thermal insulation, sarking, pipe/duct work, builder's debris, vegetation, pavements or earth.

Australian Standard AS4349.0-2007 *Inspection of Buildings, Part 0: General Requirements* recognises that a property report is not a warranty or an insurance policy against problems developing with the building in the future.

This Report has been produced for the use of the Client. The Consultant or their firm or company are not liable for any reliance placed on this report by any third party, except as provided in the section Limited Liability To a Purchaser within the Australian Capital Territory. Limited Liability to a Purchaser within the Australian Capital Territory

This Report is made solely for the use and benefit of the Client. The Consultant is not liable for any reliance placed on this report by any third party. However, within the ACT only and in accordance with the Civil Law (Sale of Residential Property) Act 2003 and the Civil Law (Sale of Residential Property) Regulations 2004, a copy of the report must be attached to the Contract for Sale and may in certain circumstances be relied upon by the Purchaser of residential property.

The circumstances in which a Purchaser of residential property within the ACT may rely on this report in respect of the state of the property at the time of the inspection are as follows:

the inspection was carried out no earlier than three months before the day the property was first advertised or offered for sale or listed by an agent: and

- the date on which the contract was entered into was not more than 180 days after the date of the inspection; and
- the report is provided to the Purchaser prior to or at the time the Contract for Sale is entered into between the Purchaser and vendor.
- the service requested is Option 1 Standard Inspection Report.

**EXCLUSIONS** - The Client acknowledges that this Report does not cover or deal with:

Ref: 19428 14 Copyright 2015



- any individual Minor Defect;
- · solving or providing costs for any rectification or repair work;
- the structural design or adequacy of any element of construction;
- detection of wood destroying insects such as termites and wood borers;
- · the operation of fireplaces and chimneys;
- any services including building, engineering (electronic), fire and smoke detection or mechanical;
- lighting or energy efficiency;
- any swimming pools and associated pool equipment or spa baths and spa equipment or the like;
- any appliances such as dishwashers, insinkerators, ovens, stoves and ducted vacuum systems;
- a review of occupational, health or safety issues such as asbestos content, the provision of safety glass or the use of lead based paints;
- a review of environmental or health or biological risks such as toxic mould;
- whether the building complies with the provisions of any building Act, code, regulation(s) or by-laws;
- whether the ground on which the building rests has been filled, is liable to subside, swell or shrink, is subject to landslip or tidal inundation, or if it is flood prone;; and
- in the case of strata and company title properties, the inspection of common property areas or strata/company records.

Any of the above matters may be the subject of a special-purpose inspection report, which is adequately specified and undertaken by an appropriately qualified inspector.

"Finishing Elements" The fixtures, fittings and finishes applied or affixed to Primary Elements and Secondary Elements such as baths, water closets, vanity basins, kitchen cupboards, door furniture, window hardware, render, floor and wall tiles, trim or paint. The term 'Finishing Elements' does not include furniture or soft floor coverings such as carpet and lino.

"Major Defect" A defect of significant magnitude where rectification has to be carried out in order to avoid unsafe conditions, loss of utility or further deterioration of the property.

"Minor Defect" A defect other than a Major Defect.

"Serious Safety Hazard" Any item that may constitute an immediate or imminent risk to life, health or property. Occupational, health and safety or any other consequence of these hazards has not been assessed.

"Tests" Where appropriate the carrying out of tests using the following procedures and instruments:

- (a) Dampness Tests means additional attention to the visual examination was given to those accessible areas which the consultant's experience has shown to be particularly susceptible to damp problems. Instrument testing using electronic moisture detecting meter of those areas and other visible accessible elements of construction showing evidence of dampness was performed.
- (b) *Physical Tests* means the following physical actions undertaken by the consultant: opening and shutting of doors, windows and draws; operation of taps; water testing of shower recesses; and the tapping of tiles and wall plaster.

#### Important Note for inspections in the ACT

For Residential Properties in the Australian Capital Territory, please be advised of the following matters:

- (a) That, in accordance with Civil Law (Sale of Residential Property) Regulations 2004, within 7 days after this report is prepared, the following information will be given to the Territory for inclusion in a publicly available register:
  - The fact that the report has been prepared;
  - The street address of the property;
  - The inspection date stated in this report;
  - The name of the person who prepared the report; and
  - If the person who prepared this report did so as an employee or agent of another entity the name and contact details of that other entity.
- (b) That the person who prepared this report (or that person's employer or principal) may give a copy of this report, on payment of a reasonable charge, to a person who entered into a contract to buy the property.

Ref: 19428 15 Copyright 2015



# STANDARD VISUAL TIMBER PEST REPORT IN ACCORD WITH AS 4349.3 ACT ONLY

Reference Number 19428

Inspection Date 26/03/2015 10:00:00 AM

Report Prepared Date 27 Mar 2015

#### Summary Only

#### **TIMBER PEST ACTIVITY**

In respect of significant items:

Evidence of active (live) termites was not found.

Evidence of termite activity (including workings) and/or damage was not found.

Evidence of a possible previous termite management program was not found.

The next inspection to help detect any future termite attack is recommended in 12 months.

Evidence of chemical delignification damage was not found.

Evidence of fungal decay activity and/or damage was not found.

Evidence of wood borer activity and/or damage was not found.

Evidence of conditions conducive to timber pest attack was not found.

Evidence of major safety hazards was not found.

Due to the level of accessibility for inspection including the presence of obstructions, the overall degree of risk of undetected timber pest attack and conditions conducive to timber pest attack was considered Moderate to high

A further inspection is strongly recommended of those areas that were not readily accessible and of inaccessible or obstructed areas once access has been provided or the obstruction removed. This will involve a separate visit to the site, permission from the owner of the property and additional cost. Unless stated otherwise, any recommendation or advice given in this Report should be implemented as a matter of urgency.

For complete and accurate information please refer to the attached complete Visual Timber Pest Report

This Summary is not the Report. The following Report MUST be read in full in conjunction with this Summary. If there is a discrepancy between the information provided in this Summary and that contained within the body of the Report, the information in the body of the Report shall override this Summary.

Ref: 19428 16 Copyright 2015



#### **VISUAL TIMBER PEST REPORT**

Areas Inspected: The inspection covered the Readily Accessible Areas of the Building and Site

Areas NOT Inspected: The inspection did not include areas, which were inaccessible, not readily accessible or obstructed at the time of inspection. The Consultant did not move or remove any obstructions which may be concealing evidence of defects including timber pest attack. Areas, which are not normally accessible, were not inspected such as under slabs on ground as it is not "considered practical" to gain access to them. Evidence of timber pest attack in obstructed or concealed areas may only be revealed when the items are moved or removed or access has been provided.

Area(s) to which REASONABLE ACCESS for Inspection was NOT AVAILABLE and the Reason(s) why include: Ducting, crawl space, insulation, mechanical units and the like.1.5 meters around the inside of the perimeter of the roof void, from the eave inwards due to the height between the ceiling joists and rafters; Roof void in saddled areas (valleys)

Please note since a complete inspection of the above areas was not possible, timber pest activity and/or damage may exist in these areas.

Area(s) in which Visual Inspection was Obstructed or Restricted and the Reason(s) why include:

Interior: Timbers in cupboards and built in robes were concealed by clothing, personal items and other stored household items and Furniture, appliances, and carpet can obstruct the full visual inspection of the floor and walls

Exterior: A full inspection of the exterior and perimeter foundation footings of the dwelling can be obstructed by garden beds and patios

Fences/Retaining walls/Boundary Fences: where garden vegetation obstructs a full inspection

Garage: Tools and storage items can obstruct a full visual inspection inside the garage

**Roof Void space**: The presence of insulating materials can render a comprehensive inspection of the area, whereby the ceiling joists, bottom cords, top plate and other ceiling timbers are not able to be inspected. **A full inspection was limited by insulation, ducting and crawl space.** 

Please note since a complete inspection of the above areas was not possible, timber pest activity and/or damage may exist in these areas.

**High Risk Area(s) to which Access** should be gained, or fully gained, since they may show evidence of Timber Pests or damage: where there is no access to subfloor and the like.

Was the property furnished at the time of inspection? No.

Where a property is furnished at the time of the inspection then you must understand that the furnishings and stored goods may be concealing evidence of Timber Pest Activity. This evidence may only be revealed when the property is vacated. A further inspection of the vacant property is strongly recommended in this case.

Ref: 19428 17 Copyright 2015



#### **SUBTERRANEAN TERMITES:**

Were active termites (live insects) present at the time of the inspection: **None found at the time of the inspection** .

If the answer was "none found at the time of the inspection" then the following termite description is not applicable.

Important Note. As a delay may exist between the time of an attack and the appearance of telltale signs associated with an attack, it is possible that termite activity and damage exists though not discernible at the time of inspection.

If the answer was "yes" then the termites are believed to be *(not applicable as none found)* at the time of the inspection. The termites have the potential to cause (not applicable as none found) damage to structural and decorative timbers and were located mainly in, but not necessarily limited to, the following areas:

A termite nest was not located in the following location(s): (not applicable as none found)

Visible evidence of subterranean termite workings and/or damage was found in but not necessarily limited to: (not applicable as none found).

**NOTE:** Where evidence of termite activity was found in the grounds then the risk to buildings is very high. A treatment to eradicate the termites and to protect the building(s) should be carried out. Where the evidence of termite workings was found in the grounds or the building(s) then the risk of a further attack is very high.

Was any evidence of timber damage visible? No.

**General remarks:** It is very difficult, and generally impossible to locate termite nests since they are underground and evidence in trees is usually well concealed. We therefore strongly recommend that you arrange to have trees test drilled for evidence of termite nests.

**No** evidence of a possible previous termite treatment. .

**WARNING:** If evidence of drill holes in concrete or brickwork or other signs of a possible previous treatment is reported then the treatment was probably carried out because of an active termite attack. Extensive structural damage may exist in concealed areas.

Normally if a termite treatment has been carried out then a durable notice should be located in the meter box indicating the type of termite shield system, treated zone or combination has been installed.

Was durable notice found during the inspection? No

This firm can give no assurances with regard to work that may have been previously performed by other firms. You should obtain copies of all paperwork and make your own inquiries as to the quality of the treatment, when it was carried out and warranty information. In most cases you should arrange for a treatment in accord with "Australian Standard 3660" be carried out to reduce the risk of further attack.

Ref: 19428 18 Copyright 2015



#### **BORERS OF SEASONED TIMBER**

**Lyctus brunneus** (powder post beetle) is not considered a significant pest of timber. Damage is confined to the sapwood so treatment or timber replacement is not usually required. However, you should have a building expert investigate if any timber replacement is required.

Anobium punctatum (furniture beetle) and Calymmaderus incisus (Queensland pine beetle) must always be considered active, unless proof of treatment is provided, because, unless the timber is ground up, one cannot determine conclusively if activity has ceased. Total timber replacement of all susceptible timbers is recommended. A secondary choice is treatment. However, the evidence and damage will remain and the treatment may need to be carried out each year for up to three years.

Was visible evidence of borers found? *No evidence located*. **No damage was found at the time of inspection** 

Borer activity is usually determined by the presence of exit holes and/or frass. Since a delay exists between the time of initial infestation and the appearance of these signs, it is possible that some borer activity may exist that is not discernible at the time of inspection.

**Borer recommendations**: Replacement of all susceptible timbers is always preferred since, in the event of selling the property in the future it is probable that an inspector will report the borers as active (see above). A chemical treatment to control and/or protect against Furniture beetle and/or Queensland pine beetle can be considered as a less effective, lower cost option. Before considering this option you should consult with a builder (See Terms & Limitations) to determine if the timbers are structurally sound. Following the initial treatment a further inspection is essential in twelve months time to determine if further treatment is needed. Treatments over a number of consecutive years may be required.

#### **FUNGAL DECAY CAUSED BY WOOD DECAY FUNGI**

Was evidence of wood decay fungi (wood rot) found? No

No damage was found at the time of the inspection.

If any evidence of fungal decay or damage is reported you should consult a building expert determine the full extent of damage and the estimated cost of repairs or timber replacement (See Terms & Limitations).

#### CONDITIONS THAT ARE CONDUCIVE TO TIMBER PESTS

**Water leaks**: Water leaks, especially in or into the subfloor or against the external walls, increases the likelihood of termite attack. Leaking showers or leaks from other 'wet areas' also increase the likelihood of concealed termite attack. Hot water overflows should be plumbed away from the building.

At the time of the inspection **No**:

If any leaks were reported then you must have a plumber or other building expert determines the full extent of damage and the estimated cost of repairs.

Ref: 19428 19 Copyright 2015



#### Moisture: At the time of the inspection The moisture levels were normal

High moisture readings can be caused by any one of the following: poor ventilation, ineffective drainage, leaking pipes, leaking roofs, defective flashing or by concealed termite activity. The areas of high moisture should be investigated by way of an invasive inspection.

If high moisture was reported then you must have a building expert investigate the moisture and its cause and determine the full extent of damage and the estimated cost of repairs.

**Drainage**: Poor drainage, especially in the subfloor, greatly increases the likelihood of wood decay and termite attack. We claim no expertise in plumbing and drainage, however it appears that **drainage is generally adequate**.

Where drainage is considered inadequate a plumber, builder or other building expert must be consulted.

Hot water services and air conditioning units which release water alongside or near to building walls should be piped to a drain (if not possible then several meters away from the building) as the resulting wet area is highly conducive to termites.

Is there a need for this work to be carried out? No, no leaks found at time of inspection.

**Ventilation:** Ventilation, particularly to the sub-floor region is important in minimising the opportunity for Timber Pests to establish themselves within a property.

We claim no expertise in building, however, the ventilation appears to be **generally not applicable**. Where ventilation is considered inadequate a builder or other expert should be consulted.

**Weep holes in external walls:** It is very important that soil, lawn, concrete paths or pavers do not cover the weep holes. Sometimes they have been covered during the rendering of the brick work. They should be clean and free flowing. Covering the weep holes in part or in whole may allow undetected termite entry.

Were the weep holes clear allowing the free flow of air? adequate.

#### **Comments on other Conducive Conditions:**

Remove timber debris, untreated garden timbers and foliage from around the house. Ensure all stored timbers are above ground. It is recommend that the vegetation from around the boundary fence and building be removed so that it does not allow for concealed termites to attack the boundary

#### **OVERALL ASSESMENT OF THE PROPERTY:**

Where the evidence of live termites or termite damage or termite workings (mudding) was found in the building(s) then the risk of a further attack is extremely high. Where evidence of live termites or termite damage or termite workings was found in the grounds but not in the buildings then the risk to buildings must be reported as high to extremely high.

Ref: 19428 20 Copyright 2015



At the time of the inspection the **DEGREE OF RISK OF SUBTERRANEAN TERMITE INFESTATION** to the overall property was considered to **Moderate to High** .

Due to the Canberra climate, proximity to bush reserve and high density of suburban bushland we in Canberra reside in a natural environment for termites. The 'moderate to high' rating is the minimum degree of risk for our region and as directed by our insurers in conjunction with CSIRO Termite Hazard Mapping.

**SUBTERRANEAN TERMITE TREATMENT RECOMMENDATION**: A management program in accord with AS 3660-2000 to protect against subterranean termites is considered to be not essential but 6 to 12 monthly inspections

**FUTURE INSPECTIONS**: AS 3660.2-2000 recommends "regular competent inspections should be carried out at least on an annual basis but more frequent inspections are strongly recommended". It goes on to inform that "regular inspections will not prevent termite attack, but may help in the detection of termite activity. Early detection will allow remedial treatment to be commenced sooner and damage to be minimized".

Due to the degree of risk of subterranean termite infestation noted above and all other findings of this report, we strongly recommend that a full inspection and written report in accord with AS 4349.3 or AS 3660.2-2000 is conducted at this property every 6 months but not more than 12 months.

Ref: 19428 21 Copyright 2015



#### TERMS ON WHICH THIS REPORT WAS PREPARED

Service - As requested by the Client, the inspection carried out by the Timber Pest Detection Consultant ("the Consultant") was a "Standard Timber Pest Report".

Purpose - The purpose of this inspection is to assist the Client to identify and understand any Timber Pest issues observed at the time of inspection.

Scope of inspection - This Report only deals with the detection or non-detection of Timber Pest Attack and Conditions Conducive to Timber Pest Attack discernible at the time of inspection. The inspection was limited to the Readily Accessible Areas of the Building & Site and was based on a visual examination of surface work (excluding furniture and stored items), and the carrying out of Tests. Acceptance criteria - Unless noted in "Special Conditions or Instructions", the building being inspected was compared with a similar building. To the Consultant's knowledge the similar building used for comparison was constructed in accordance with generally accepted timber pest management practices and has since been maintained during all its life not to attract or support timber pest infestation

Unless noted in "Special Conditions or Instructions", this Report assumes that the existing use of the building will continue. This Report only records the observations and conclusions of the Consultant about the readily observable state of the property at the time of inspection. This Report therefore cannot deal with:

- (a) possible concealment of timber pest attack, including but not limited to, timber pest attack concealed by lack of accessibility, obstructions such as furniture, wall linings and floor coverings, or by applied finishes such as render and paint; and
- (b) undetectable or latent timber pest attack, including but not limited to, timber pest attack that may not be apparent at the time of inspection due to seasonal changes, recent or prevailing weather conditions, and whether or not services have been used some time prior to the inspection being carried out.

These matters outlined above in (a) & (b) are excluded from consideration in this Report.

If the Client has any doubt about the purpose, scope and acceptance criteria on which this Report was based please discuss your concerns with the Consultant on receipt of this Report.

The Client acknowledges that, unless stated otherwise, the Client as a matter of urgency should implement any recommendation or advice given in this Report.

#### LIMITATIONS The Client acknowledges:

This Report does not include the inspection and assessment of matters outside the scope of the requested inspection and report. The inspection only covered the Readily Accessible Areas of the Building and Site. The inspection did not include areas which were inaccessible, not readily accessible or obstructed at the time of inspection. Obstructions are defined as any condition or physical limitation which inhibits or prevents inspection and may include – but are not limited to – roofing, fixed ceilings, wall linings, floor coverings, fixtures, fittings, furniture, clothes, stored articles/materials, thermal insulation, sarking, pipe/duct work, builder's debris, vegetation, pavements or earth.

The detection of drywood termites may be extremely difficult due to the small size of the colonies. No warranty of absence of these termites is given.

European House Borer (*Hylotrupes bajulus*) attack is difficult to detect in the early stages of infestation as the galleries of boring larvae rarely break through the affected timber surface. No warranty of absence of these borers is given. Regular inspections including the carrying out of appropriate tests are required to help monitor susceptible timbers.

This is not a structural damage report. Neither is this a warranty as to the absence of Timber Pest Attack.

If the inspection was limited to any particular type(s) of timber pest (e.g. subterranean termites), then this would be the subject of a Special-Purpose Inspection Report, which is adequately specified.

This Report does not cover or deal with environmental risk assessment or biological risks not associated with Timber Pests (e.g. toxic mould) or occupational, health or safety issues. Such advice may be the subject of a Special-Purpose Inspection Report which is adequately specified and must be undertaken by an appropriately qualified inspector. The choice of such inspector is a matter for the Client. This Report has been produced for the use of the Client. The Consultant or their firm or company are not liable for any reliance placed on this report by any third party, except as provided in the section Limited Liability to a Purchaser within the Australian Capital Territory.

Ref: 19428 22 Copyright 2015



#### The Client acknowledges that:

This Report does not deal with any timber pest preventative or treatment measures, or provide costs for the control, rectification or prevention of attack by timber pests. However, this additional information or advice may be the subject of a timber pest management proposal which is adequately specified.

Important Maintenance Advice regarding Integrated Pest Management for Protecting against Timber Pests:

Any structure can be attacked by Timber Pests. Periodic maintenance should include measures to minimise possibilities of infestation in and around a property. Factors which may lead to infestation from Timber Pests include situations where the edge of the concrete slab is covered by soil or garden debris, filled areas, areas with less than 400mm clearance, foam insulation at foundations, earth/wood contact, damp areas, leaking pipes, etc; form-work timbers, scrap timber, tree stumps, mulch, tree branches touching the structure, wood rot, etc. Gardens, pathways or turf abutting or concealing the edge of a concrete slab will allow for concealed entry by timber pests. Any timber in contact with soil such as form-work, scrap timbers or stumps must be removed from under and around the buildings and any leaks repaired. You should endeavour to ensure such conditions DO NOT occur around your property.

We further advise that you engage a professional pest control firm to provide a termite management program in accord with AS 3660 to minimise the risk of termite attack. There is no way of preventing termite attack. Even AS 3660 advises that "the provision of a complete termite barrier will impede and discourage termite entry into a building. It cannot prevent termite attack. Termites can still bridge or breach barriers but they can be detected more readily during routine inspections."

You should read and understand the following important information. It will help explain what is involved in a timber pest inspection, the difficulties faced by a timber pest inspector and why it is not possible to guarantee that a property is free of timber pests. It also details important information about what you can do to help protect your property from timber pests. This information forms an integral part of the report.

#### Reasonable Access

Only areas to which reasonable access is available were inspected. The Australian Standard 4349.3 defines reasonable access as "areas where safe, unobstructed access is provided and the minimum clearances specified in the Table below are available or, where these clearances are not available, areas within the consultant's unobstructed line of sight and within arm's length. Reasonable access does not include removing screws and bolts to access covers." Reasonable access does not include the use of destructive or invasive inspection methods. Nor does reasonable access include cutting or making access traps, or moving heavy furniture or stored goods.

Area	Access hole	Crawl space	Height
Roof interior	500 x 500mm	600 x 600mm	Accessible from 2.1m step ladder or 3.6m
			ladder placed against a wall.
Subfloor	500 x 500mm	Vertical clearance	
		Timber floor: 500mm to bearer, joist or	
		other obstruction. Concrete floor:	
		500mm	
Roof Exterior			Accessible from a 3.6m ladder.

#### A More Invasive Physical Inspection Is Available And Recommended

As detailed above, there are many limitations to this visual inspection only. With the permission of the owner of the premises we WILL perform a more invasive physical inspection that involves moving or lifting: insulation, stored items, furniture or foliage during the inspection. We WILL physically touch, tap, test and when necessary force/gouge suspected accessible timbers. We WILL gain access to areas, where physically possible and considered practical and necessary, by way of cutting traps and access holes. This style of report is available by ordering with several day's notice. Inspection time for this style of report will be greater than for a VISUAL INSPECTION. It involves disruption in the case of an occupied property, and some permanent marking is likely. You must arrange for the written permission of the owner who must acknowledge all the above information and confirm that our firm will not be held liable for any damage caused to the property. A price is available on request.

Ref: 19428 23 Copyright 2015



#### **Concrete Slab Homes**

Homes constructed on concrete slabs pose special problems with respect to termite attack. If the edge of the slab is concealed by concrete paths, patios, pavers, garden beds, lawns, foliage, etc then it is possible for termites to affect concealed entry into the property. They can then cause extensive damage to concealed framing timbers. Even the most experienced inspector may be unable to detect their presence due to concealment by wall linings. Only when the termites attack timbers in the roof void, which may in turn be concealed by insulation, can their presence be detected. Where termite damage is located in the roof it should be expected that concealed framing timbers will be extensively damaged. With a concrete slab home it is imperative that you expose the edge of the slab and ensure that foliage and garden beds do not cover the slab edge. Weep holes must be kept free of obstructions. It is strongly recommended that you have a termite inspection in accordance with AS 3660.2 carried out very 6 to 12 months.

#### **Subterranean Termites**

No property is safe from termites! Termites are the cause of the greatest economic losses of timber in service in Australia. Independent data compiled by State Forestry shows 1 in every 5 homes is attacked by termites at some stage in its life. More recent data would indicate that this is now as high as 1 in every 3. Australia's subterranean termite species (white ants) are the most destructive timber pests in the world. In fact it can take "as little as 3 months for a termite colony to severely damage almost all the timber in a home". How Termites Attack your Home The most destructive species live in large underground nests containing several million timber destroying insects. The problem arises when a nest matures near your home. Your home provides natural shelter and a food source for the termites. The gallery system of a single colony may exploit food sources over as much as one hectare, with individual galleries extending up to 50 metres to enter your home, where there is a smorgasbord of timber to feast upon. Even concrete slabs do not act as a barrier; they can penetrate through cracks in the slab to gain access to your home. They even build mud tubes to gain access to above ground timbers. In rare cases termites may create their nest in the cavity wall of the property without making ground contact. In these cases it may be impossible to determine their presence until extensive timber damage occurs.

Termite Damage Once in contact with the timber they excavate it often leaving only a thin veneer on the outside. If left undiscovered the economic species can cause many thousands of dollars damage and cost two to five thousand dollars (or more) to treat. Subterranean Termite Ecology These termites are social insects usually living in underground nests. Nests may be in trees or in rare instances they may be in above ground areas within the property. They tunnel underground to enter the building and then remain hidden within the timber making it very difficult to locate them. Where timbers are concealed, as in most modern homes, it makes it even more difficult to locate their presence. Especially if gardens have been built up around the home and termite barriers are either not in place or poorly maintained. Termites form nests in all sorts of locations and they are usually not visible. There may be more than one nest on a property. The diet of termites in the natural environment is the various hardwood and softwood species growing throughout Australia. These same timbers are used in buildings. Worker termites move out from their underground nest into surrounding areas where they obtain food and return to nurture the other casts of termites within the nest. Termites are extremely sensitive to temperature, humidity and light and hence cannot move over ground like most insects. They travel in mud encrusted tunnels to the source of food. Detection of termites is usually by locating these mud tunnels rising from the ground into the affected structure. This takes an expert eye.

Termite barriers protect a building by forcing termites to show themselves. Termites can build mud tunnels around termite barriers to reach the timber above. The presence of termite tracks or leads does not necessarily mean that termites have entered the timber though. A clear view of walls and piers and easy access to the sub-floor means that detection should be fairly easy. However many styles of construction do not lend themselves to ready detection of termites. The design of some properties is such that they make the detection by a pest inspector difficult, if not impossible.

The tapping and probing of walls and internal timbers is an adjunct or additional means of detection of termites but is not as reliable as locating tracks. The use of a moisture meter is a useful aid for determining the presence of termites concealed behind thin wall panels, but it only detects high levels of activity. Older damage that has dried out will not be recorded. It may also provide false readings. Termite tracks may be present in the ceiling space however some roofs of a low pitch and with the presence of sisalation, insulation, air conditioning ductwork and hot water services may prevent a full inspection of the timbers in these areas. Therefore since foolproof and absolute certain detection is not possible the use of protective barriers and regular inspections is a necessary step in protecting timbers from termite attack.

#### **Borers of Seasoned Timbers**

Borers are the larvae of various species of beetles. The adult beetles lay their eggs within the timber. The eggs hatch out into larvae (grubs) which <u>bore</u> through the timber and can cause significant structural damage. The larvae may reside totally concealed within the timber for a period of several years before passing into a dormant pupal stage. Within the pupal case they metamorphose (change) into the adult beetle which cuts a hole in the outer surface of the timber to emerge, mate and lay further eggs to continue the cycle. It is only through the presence of these emergence holes, and the frass formed when the beetles cut the exit holes that their presence can be detected. Where floors are covered by carpets, tiling, or other floor coverings and where no access to the underfloor area is available it is not possible to determine whether borers are present or not. This is particularly the case with the upper floors of a dwelling.

Borers of 'green' unseasoned timber may also be present. However these species will naturally die out as the timbers dry out in service. Whilst some emergence holes may occur in a new property it would be unusual for such a borer to cause structural damage, though the exit holes may be unsightly.

Ref: 19428 24 Copyright 2015



Anobium borer (furniture beetle) and Queensland pine borer These beetles are responsible for instances of flooring collapse, often triggered by a heavy object being placed on the floor (or a person stepping on the affected area!) Pine timbers are favoured by this beetle and, while the sapwood is preferred, the heartwood is also sometimes attacked. Attack by this beetle is usually observed in timbers that have been in service for 10-20 years or more and mostly involves flooring and timber wall panelling. The *frass* from the flight holes (faeces and chewed wood) is fine and gritty. Wood attacked by these borers is often honeycombed. Lyctus borer (powder post beetle) these borers only attack the sapwood of certain susceptible species of hardwood timber. Since it is a requirement that structural timbers contain no more than 25% Lyctus susceptible sapwood these borers are not normally associated with structural damage. Replacement of affected timbers is not recommended and treatment is not approved. Where decorative timbers are affected the emergence holes may be considered unsightly in which case timber replacement is the only option. Powder post beetles mostly attack during the first 6-12 months of service life of timber. As only the sapwood is destroyed, larger dimensional timbers (such as rafters, bearers and joists) in a house are seldom weakened significantly to cause collapse. In small dimensional timbers (such

# the only option available. Timber Decay Fungi

The fruiting bodies of wood decay fungi vary in size, shape and colour. The type of fungi encountered by pest controllers usually reside in poorly ventilated subfloors, below wet areas of the home, exterior timbers and in areas that retain water in the soil. The durability and type of timbers are factors along with the temperature and environment. Destruction of affected timbers varies with the symptoms involved. Removal of the moisture source usually alleviates the problem. Fungal decay is attractive to termites and if the problem is not rectified it may well lead to future termite attack.

as tiling and ceiling battens) the sapwood may be extensive, and its destruction may result in collapse. Replacement of these timbers is

#### Limited Liability to a Purchaser within the Australian Capital Territory

This Report is made solely for the use and benefit of the Client. The Consultant is not liable for any reliance placed on this report by any third party. However, within the ACT only and in accordance with the Civil Law (Sale of Residential Property) Act 2003 and the Civil Law (Sale of Residential Property) Regulations 2004, a copy of the report must be attached to the Contract for Sale and may in certain circumstances be relied upon by the Purchaser of residential property. The circumstances in which a Purchaser of residential property within the ACT may rely on this report in respect of the state of the property at the time of the inspection are as follows:

- The inspection was carried out no earlier than three months before the day the property was first advertised or offered for sale or listed by an agent; and
- The date on which the contract was entered into was not more than 180 days after the date of the inspection; and
- The report is provided to the Purchaser prior to or at the time the Contract for Sale is entered into between the purchaser and vendor.

Ref: 19428 25 Copyright 2015





A.B.N 68 169 336 252 AFSL 459637

www.winsure.com.au

Thursday, April 2 2015

CERTIFICATE OF CURRENCY

The Insured:

Home Reports Pty Ltd t/as Rapid Reports and ACTNOW Inspect (PI)

Effected With:

Certain underwriters at Lloyd's

**Policy Class:** 

Professional Indemnity

Insured's Address:

PO Box 1220

TUGGERANONG DC ACT 2901

**Policy Number:** 

HPI-6101

**Professional Services:** 

Building Pre Purchase & Pest Inspection Managers & Energy Efficiency

Rating

Period of Insurance:

30-06-2014 to 30-06-2015 at 4:00pm Local Time

Retroactive Date:

30-06-2014

**Limits of Liability:** 

\$2,000,000.00 any one claim and A\$2,000,000.00 in the aggregate for all

claims made during period of insurance

**Extensions:** 

As per policy wording

Excess:

\$5,000.00 each and every loss costs inclusive

**Policy Wording:** 

WINSURE\_PI\_1013


Signed on behalf of certain underwriters at Lloyd's by Winsure Underwriting Pty Ltd

Kind regards,

Simon Lightbody

Winsure Underwriting Pty Ltd

Suftedudy



MACUSHLA SMITH BUILDING ASSESSOR CLASS A ENERGY EFFICIENCY

1 POINTS

YOUR HOUSE ENERGY RATING IS: ★★★☆ 4.5 STARS in Climate: 24 SCORE:

Ref No: 19428 Name: H Wei

Date: GN 168 012 0 00 00 000.1rt 31/03/2015 **House Title:** 

Address: 24 Inglewood Street

> Gungahlin 2912

Reference: C:\...\GN 168 012 0 00 00 000

This rating only applies to the floor plan, construction details, orientation and climate as submitted and included in the attached Rating Summary. Changes to any of these could affect the rating.

#### **IMPROVING YOUR RATING**

The table below shows the current rating of your house and its potential for improvement.

	POOR		AVEF	RAGE	GO	OD	V. GOOD
Star Rating	0 Star	*	**	***	****	****	*****
Point Score	-71	-70 -46	-45 -26	-25 -11	-10 4	5 16	17
Current	1						
Potential	24						

Incorporating these design options will add the additional points required to achieve the potential rating shown in the table Each point represents about a 1% change in energy efficiency. This list is only a guide to the range of options that could be used.

#### **Design options**

**Additional points** 

Change curtain to

Heavy Drapes & Pelmets

23

#### IMPORTANT INFORMATION

- All measurements and areas were calculated using digital measuring tools and the approved plans supplied by the Environment & Sustainable Development Directorate. The measurements and areas included in these reports are carefully compiled but should only be used as a guide.
- Appliances installed and their energy consumption or effectiveness do not form part of this Rating. This Rating is a computer simulation of the thermal performance of the building fabric/materials and siting only.
- The improvement options included in this Rating already take in to account items that exist, for example where a recommendation for heavy drapes to be fitted is made, the windows currently covered by heavy drapes have already been included in the rating.

#### **ORIENTATION**

Orientation is one of the key factors which influences energy efficiency. This dwelling will achieve different scores and star ratings for different orientations.

Current Rating	1	****
----------------	---	------

Largest windows in the dwelling;

Direction: North Area: 12 m<sup>2</sup>

The table below shows the total score for the dwelling when these windows face the direction indicated.

Note that obstructions overshadowing windows have been removed from all windows in these ratings to allow better comparisons to be made between orientations.

ORIENTATION	POINT SCORE	STAR RATING
1. North	1	****
2. North East	0	****
3. East	-5	***
4. South East	-7	***
5. South	-6	***
6. South West	-9	***
7. West	-11	***
8. North West	-6	***

FirstRate Mode
Climate: 24

#### RATING SUMMARY for: GN 168 012 0 00 00 000.1rt, 24 Inglewood Street, Gungahlin

Assessor's Na		ushla Smith ea: 129.4 m	2					Points	
Feature						Winter	Summer	Total	
CEILING							2	0	2
Surface Area:	0	Insulation:		2					
WALL							3	1	4
Surface Area:	-3	Insulation:		6 Ma	ass:	1			
FLOOR							11	0	11
Surface Area:	0	Insulation:	-	-2 Ma	ass:	14			
AIR LEAKAG	E (Percer	ntage of sco	re shown	for eac	h element)		0	0	0
Fire Place	•	0%	Vented S		,	0 %			
Fixed Vents		0 %	Windows	<u> </u>		20 %			
Exhaust Fans		24 %	Doors			25 %			
Down Lights		0 %	Gaps (ar	ound fram	nes)	31 %			
DESIGN FEA	TURES						0	1	1
Cross Ventilation	n	1							
ROOF GLAZI	ING						0	0	0
Winter Gain		0	Winter L	oss		0			
WINDOWS							-12	-14	-26
VAP I .	Α	rea		Poin	t Scores				
Window Direction	m2	%NCFA	Winter* Loss	Winter Gain	Summer Gain	Total			
N	12	10%	-25	25	-8	-8	1		
NE	3	2%	-5	6	-1	0			
Е	1	1%	-2	2	0	-1			
S	7	6%	-12	4	-2	-10			
SW	3	3%	-6	2	-1	-6			
NW	3	2%	-6	5	-1	-1			

<sup>\*</sup> Air movement over glazing can significantly increase winter heat losses. SEAV recommends heating/cooling duct outlets be positioned to avoid air movement across glass or use deflectors to direct air away from glass.

-56

44

The contribution of heavyweight materials to the window score is 2 points				Summer	Total
RATING	****	SCORE	5	-12	1*

-14

-26

29

Total

23%

<sup>\*</sup> includes 9 points from Area Adjustment

#### **Detailed House Data**

#### **House Details**

ClientName H Wei

HouseTitle GN 168 012 0 00 00 000.1rt StreetAddress 24 Inglewood Street

Suburb Gungahlin Postcode 2912

AssessorName Macushla Smith FileCreated 31/03/2015

Comments Total Floor Area = 156.66m2

#### **Climate Details**

State

Town Canberra
Postcode 2600
Zone 24

#### Floor Details

ID	<u>Construction</u>	Sub Floor	Upper	Shared	Foil	Carpet	Ins RValue	<u>Area</u>
1	Concrete Slab on ground	No Subfloor	No	No	No	Carp	R0.0	113.9m <sup>2</sup>
2	Concrete Slab on ground	No Subfloor	No	No	No	Tiles	R0.0	30.0m <sup>2</sup>

#### **Wall Details**

<u>ID</u>	<u>Construction</u>	<b>Shared</b>	Ins RValue	<u>Length</u>	<u>Height</u>
1	Brick Veneer	No	R2.0	48.3m	2.4m
2	Brick Cavity	No	R2.5	8.9m	2.4m

#### **Ceiling Details**

<u>ID</u>	<u>Construction</u>	<u>Shared</u>	<u>Foil</u>	<u>Ins RValue</u>	<u>Area</u>
1	Attic - Standard	No	No	R3.0	143.9m <sup>2</sup>

#### **Window Details**

								Fixed &	Fixed	Head to
<u>ID</u> <u>Dir</u>	<u>Height</u>	<u>Width</u>	<u>Utility</u>	<u>Glass</u>	<u>Frame</u>	<u>Curtain</u>	Blind	<u>Adj Eave</u>	<u>Eave</u>	<u>Eave</u>
1 NW	1.8m	1.5m	No	SG	ALSTD	VB	Yes	0.0m	0.0m	0.0m
2 SW	1.8m	1.2m	No	SG	ALSTD	VB	No	0.0m	0.0m	0.0m
3 SW	2.1m	0.3m	No	SG	TIMB	VE	No	2.0m	2.0m	0.2m
4 SW	2.1m	0.3m	No	SG	TIMB	VE	No	2.0m	2.0m	0.2m
5 S	1.2m	1.5m	No	SG	ALSTD	VB	No	0.0m	0.0m	0.0m
6 S	1.2m	1.5m	No	SG	ALSTD	VB	No	0.0m	0.0m	0.0m
7 S	0.9m	0.6m	Yes	SG	ALSTD	NC	No	0.0m	0.0m	0.0m
8 S	0.9m	0.6m	Yes	SG	ALSTD	HB	No	0.0m	0.0m	0.0m
9 S	1.2m	0.6m	Yes	SG	ALSTD	HB	No	0.0m	0.0m	0.0m
10 S	1.2m	1.5m	No	SG	ALSTD	VB	No	0.0m	0.0m	0.0m
11 E	1.8m	0.5m	No	SG	ALSTD	VB	No	0.0m	0.0m	0.0m
12 N	1.8m	2.1m	No	SG	ALSTD	VB	No	0.0m	0.0m	0.0m
13 N	1.0m	0.6m	No	SG	ALSTD	HB	No	0.0m	0.0m	0.0m
14 N	2.1m	2.1m	No	SG	ALSTD	VB	No	0.0m	0.0m	0.0m
15 N	1.2m	1.2m	No	SG	ALSTD	VB	No	0.0m	0.0m	0.0m
16 N	1.8m	1.2m	No	SG	ALSTD	VB	No	0.0m	0.0m	0.0m
17 NE	1.8m	1.5m	No	SG	ALSTD	VB	No	0.0m	0.0m	0.0m

#### **Window Shading Details**

			Obst	Obst	Obst	Obst	LShape	LShape	LShape	LShape
<u>ID</u> <u>Dir</u>	<u>Height</u>	Width	<u>Height</u>	<u>Dist</u>	<u>Width</u>	Offset	Left Fin	Left Off	Right Fir	Right Off
12 N	1.8m	2.1m	0.0m	0.0m	0.0m	0.0m	0.0m	0.0m	1.5m	0.5m

13 N 1.0m 0.6m 0.0m 0.0m 0.0m 0.0m 0.5m 0.0m 0.0m 1.4m

#### **Zoning Details**

Is there Cross Flow Ventilation? Good

#### Air Leakage Details

Gaps & Cracks Sealed

Location	Suburban
Is there More than One Storey?	No
Is the Entry open to the Living Area?	Yes
Is the Entry Door Weather Stripped?	Yes
Area of Heavyweight Mass	0m <sup>2</sup>
Area of Lightweight Mass	0m²

	<u>Sealed</u>	<u>UnSealed</u>
Chimneys	0	0
Vents	0	0
Fans	1	1
Downlights	0	0
Skylights	0	0
Utility Doors	0	4
External Doors	0	0
Unflued Gas Hea	ters	0
Percentage of Wi	ndows Sealed	100%
Windows - Avera	ge Gap	Small
External Doors - A	Äverage Gap	Small
0 0 0 0 1 - 0		NI-

No



# **Building Conveyancing Enquiries and Energy Rating Package Application**

#### About this form

Use this form to request and pay for an Energy Rating Package or Conveyancing Enquiry for either a Residential or Non Residential ACT property with the Environment and Planning Directorate.

All fields are mandatory unless stated otherwise.



The ACT Government is committed to improving the accessibility of web content. To provide feedback or request an accessible version of a document please phone 13 22 81.

equest Type & Professional User	
elect a request type esidential conveyancing enquiry	
re you a Professional User registered with the Environment and Planning • Yes O No invectorate?	
ofessional User Details	
rofessional User ID 160996 ame title (optional)	
lr	
iven name Family name	
rwin Monahan	
ontact phone number 1669700	
operty Information	
uburb/District Section Block Unit (optional)	
UNGAHLIN 168 12	
Applicant's Reference (optional)	
/ei	
f you require help with suburb/district, section or block details click this information button	
ddress	7
4 Inglewood Street	J
ddress (optional)	
uburb State/Territory Postcode	
UNGAHLIN ACT 2912	

Location description (optional)
Additional Property Information
If the residence is a former Government residence without alterations or additions, the building plans may not be available.
Is the property an ex Government residence?  ○Yes    No
Additional Documentation
Please click the appropriate box to include any of the following documentation. Additional fees apply (optional)
Sanitary Drainage Plan
Priority
Our aim is to provide a 4 to 5 full working day turnaround period for a standard service. The turnaround time commences from receipt of the request at Mitchell and does not include weekends, public holidays or delivery time by mail or DX for professional users. For high priority requests an additional surcharge is applied and the turnaround period is 24 hours with the same conditions specified above.
time commences from receipt of the request at Mitchell and does not include weekends, public holidays or delivery time by mail or DX for professional users. For high priority requests an additional surcharge is
time commences from receipt of the request at Mitchell and does not include weekends, public holidays or delivery time by mail or DX for professional users. For high priority requests an additional surcharge is applied and the turnaround period is 24 hours with the same conditions specified above.
time commences from receipt of the request at Mitchell and does not include weekends, public holidays or delivery time by mail or DX for professional users. For high priority requests an additional surcharge is applied and the turnaround period is 24 hours with the same conditions specified above.  What is the priority of this request?  • Standard High
time commences from receipt of the request at Mitchell and does not include weekends, public holidays or delivery time by mail or DX for professional users. For high priority requests an additional surcharge is applied and the turnaround period is 24 hours with the same conditions specified above.  What is the priority of this request?  Standard  High  Method of Delivery
time commences from receipt of the request at Mitchell and does not include weekends, public holidays or delivery time by mail or DX for professional users. For high priority requests an additional surcharge is applied and the turnaround period is 24 hours with the same conditions specified above.  What is the priority of this request?  • Standard • High  Method of Delivery  Please select your preferred delivery method
time commences from receipt of the request at Mitchell and does not include weekends, public holidays or delivery time by mail or DX for professional users. For high priority requests an additional surcharge is applied and the turnaround period is 24 hours with the same conditions specified above.  What is the priority of this request?  Standard  High  Method of Delivery  Please select your preferred delivery method  Collect at Mitchell Counter
time commences from receipt of the request at Mitchell and does not include weekends, public holidays or delivery time by mail or DX for professional users. For high priority requests an additional surcharge is applied and the turnaround period is 24 hours with the same conditions specified above.  What is the priority of this request?  O Standard  High  Method of Delivery  Please select your preferred delivery method  O Collect at Mitchell Counter  Collect at ACT Government Shopfront
time commences from receipt of the request at Mitchell and does not include weekends, public holidays or delivery time by mail or DX for professional users. For high priority requests an additional surcharge is applied and the turnaround period is 24 hours with the same conditions specified above.  What is the priority of this request?  Standard  High  Method of Delivery  Please select your preferred delivery method  Collect at Mitchell Counter  Collect at ACT Government Shopfront  DX number

Applicant Declaration
As the applicant lodging this request, you are declaring:     I am the lessee/owner.
I am the solicitor acting on behalf of the lessee/owner.
I have authorisation from the lessee/owner.
I am/act for a mortgagee in possession.
I have authorisation from the solicitor representing the lessee/owner.
I have authorisation from the Trustee of the deceased estate.
I have authorisation for power of attorney from the lessee/owner.
Please Note:  1. Documentation confirming that you have the lessee/owner's permission is required in all instances. Unless you have a "Professional User" ID you must present this written proof when you collect the requested information from the Mitchell Counter.  2. The applicant must comply with one of the above declarations to protect any personal information relating to the lessee/owner of this lease under the provisions of the Privacy Act 1988.  3. Section 59A of The Building Act 2004 provides severe penalties for false or misleading statements.
Pay Now
Payment amount \$ 108.20
Receipt
Your payment has been successful. Please keep a copy of this receipt for your records.
Date and time 18 Nov 2014 09:33:13
Form submission ID 34003920141118095148
Payment receipt number 1446938014
Total amount paid \$ 108.20
To save or print a copy of the completed form and receipt go to the "File" menu and select "Save as" or "Print".
Form ID: 1014

Environment and Planning Directorate ABN 31 432 729 493

GPO Box 1908 Canberra ACT 2601 Telephone: **132281** 

**EPD Information Privacy Policy** 

Version: 25

Date: 18 Nov 2014

#### **CONVEYANCING BUILDING FILE INDEX**

SUBURB: Gungahlin SECTION: 168 BLOCK: 12 UNIT: - EX GOV: No PAGE: 1/1

COU ISSUED Y/N	PLAN NUMBER	FOLIO NO.	DESCRIPTION OF WORK	AMEND	DETAILS	INDEM INSUR	SURVEY	PERMIT NUMBER	COST OF WORKS	COU PLAN NO. & DATE	FOOTINGS DATE
		-				12.08.2002					
Υ	02796/A	-	Residence					02796/A	\$130,979		
		-									24.04.2002
		-	Survey				Υ				+
		-								02796/A 17.09.2002	
											<u> </u>

Drainage Plan Number: 106302 Soil Classification Number: Y

Comments:

<u>No</u>



#### **CONVEYANCING PART 2**

No information is provided in respect of electrical, drainage or sewer matters and or to the location of overhead power lines or underground cables in relation to the building.

1.		is a government or ex go				
	(b) IT ye	s, is there a building file	with approvais on it?			
2.		any record of incomplet	te building work on the building file	?		
3.			ilding file of current (within 5 years	s) housing Indemnity		
4.		•	illding file showing building applicain 3 years) <b>If yes</b> - file copies attach			
5.	Are the	re any records on the bu	ilding file in relation to loose-fill as	bestos insulation?		
	If availa	able, copies of the follov	ving documents are provided:			
	•	Certificate/s of Occupa	incy and Use			
	•	Survey Certificates				
	•	Approved Building Plar	ns			
	•	Ex- government Buildir	ng Plans			
	•	Certificate of Completi	on of Asbestos Removal work**			
			that the property was part of the Loos go to the Asbestos Awareness Websit		_	
	If reque	ested:				
	•	Drainage Plan(s)				
You sho fill asbe Websit	ACT Gove ould make estos insu e – <b>www</b>	e your own enquiries and lation (and other forms and asbestos.act.gov.au	arantee the accuracy of the inform d obtain reports (from a licensed A of asbestos) on the premises. For	sbestos Assessor) in ro more information go	to the As	sbestos Awareness
the lett referen the pro	ter B. Init	ial building approval doc 20XXXX/A on the Certific	we been generated via eDevelopme cumentation will be identified with ate of Occupancy and Use. Any am c digit. The first amendment will be	project number B20X nendments to the orig	XXXX on inal appı	ly but will be roval will be issued wit
Search	officer co	omments (if any?)				
Search	officer in	itials: Jenna	Cost of application: \$ 108.20	Date compl	eted:	24.11.2014

#### SURVEYOR'S CERTIFICATE

# John W. Foxlee & Assoc.

REGISTERED SURVEYOR (B. Surv.) M.I.S. (Aust)

42 Yiman Street, Waramanga, ACT. 2611 + PO Box 3472, MANUKA. ACT. 2603. Ph. (02) 6288 1257 Fax. (02) 6287 1224 Mobile 0412 625 806.

#### BLOCK 12, SECTION 168, DIVISION OF GUNGAHLIN.

The Manager, Empire Building Group Pty. Ltd., P.O. Box 340, GUNGAHLIN. A.C.T. 2912.

Dear Sir,

I certify having surveyed the land being <u>Block 12</u>, <u>Section 168</u>, <u>Division of GUNGAHLIN</u> in the Gungahlin District of the Australian Capital Territory, as delineated in Deposited Plan No. X17326 lodged at the office of the Registrar of Titles, Canberra City. The block has an area of 468 square metres or thereabouts and has a frontage to Inglewood Street.

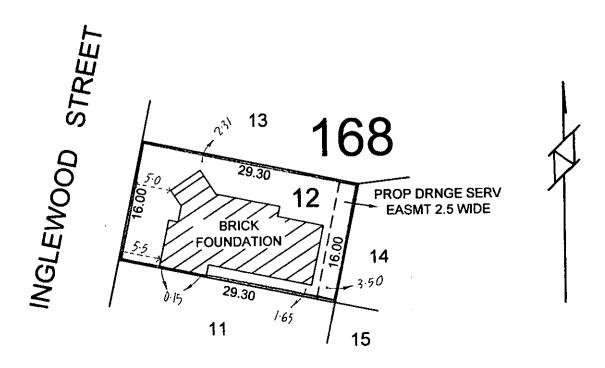
Upon this land stands the brick foundation of a residence in the course of erection. The position of this brickwork in relation to the boundaries of the land is shown on the sketch plan endorsed hereon.

The brickwork is contained wholly within the boundaries of the land.

Yours faithfully,

10 12/5/02

John Foxlee.





#### Department of Urban Services

Planning and Land Management

# ACT Building, Electrical and Plumbing Control

GPO Box 1908, Canberra ACT 2601

# Certificate of Occupancy and Use

Certificate No.02796N1C1

This Certificate is issued in accordance with Section 53 (3) of the Building Act.

The building work listed on this certificate has been completed substantially in accordance with the prescribed requirements and is considered fit for occupation and use.

Builder	Suburb	Section	Block
TOMISLAV SIMUNIC	GUNGAHLIN	168	12
Notice of Intention to Start Work Number	Plan		
02796N1	02796/A		

#### **Building Work**

Nature of Work	Project tem Description	 ህ <sub>ጣ</sub> ር	Other Description	@lass of @ccupancy	Typeol Construction
NEW STANDARD	RESIDENCE			1a (i)	NA

#### Comments

#### Important note:

- 1. Residential building statutory warranties and residential insurance apply in relation to building work.
- 2. The issue, under this Part, of a certificate in respect of a building or portion of a building does not affect the liability of a person to comply with the provisions of a law of the Territory (including this Act) relating to the building or portion of the building.

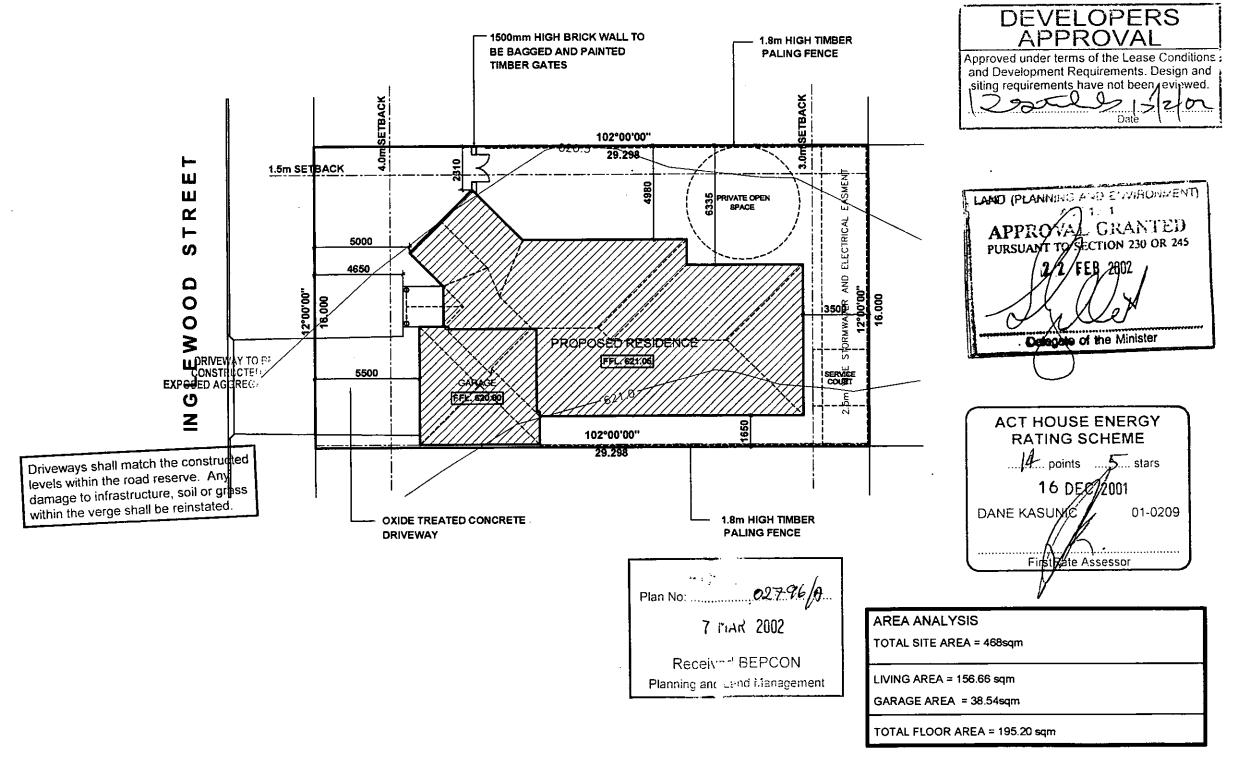
TED MILNE

**Deputy Building Controller** 

171912002

Date

Building form, setbacks to build-to-boundaries, car accommodation, materials, sheds, service elements, fencing, landscaping, block grading and drainage, clotheslines, driveways (refer GW/SD/DC.02), vergeworks and construction methods shall be in accordance with the Lease Conditions and Development Requirements



COPYRIGHT M AND DJ KASUNIC 2000

GENERAL NOTES:
All work to be performed in accordance with all relevant Australian standards, Building Code of Australia and regulations of local authorities.

	AMMENDMENTS			
No	Date	Description		
П				
П				
П		<u> </u>		

All dimensions must be verified on site by the contractor before the commencement of work or production of shop drawings.

All dimensions are in millimetres unless





M AND DJ KASUNIC PARTNERSHIP 12 Laurie Place, McKellar ACT 2617 Ph: 0402 131 792 / 0412 662 698 (BH) Ph: (02) 6258 6634 (AH) FAX: (02) 259 0658

**EMPIRE BUILDING GROUP** 

**NEW RESIDENCE** 

SITE ADDRESS

BLOCK 12

SECTION SUBURB 168 **AMAROO** 

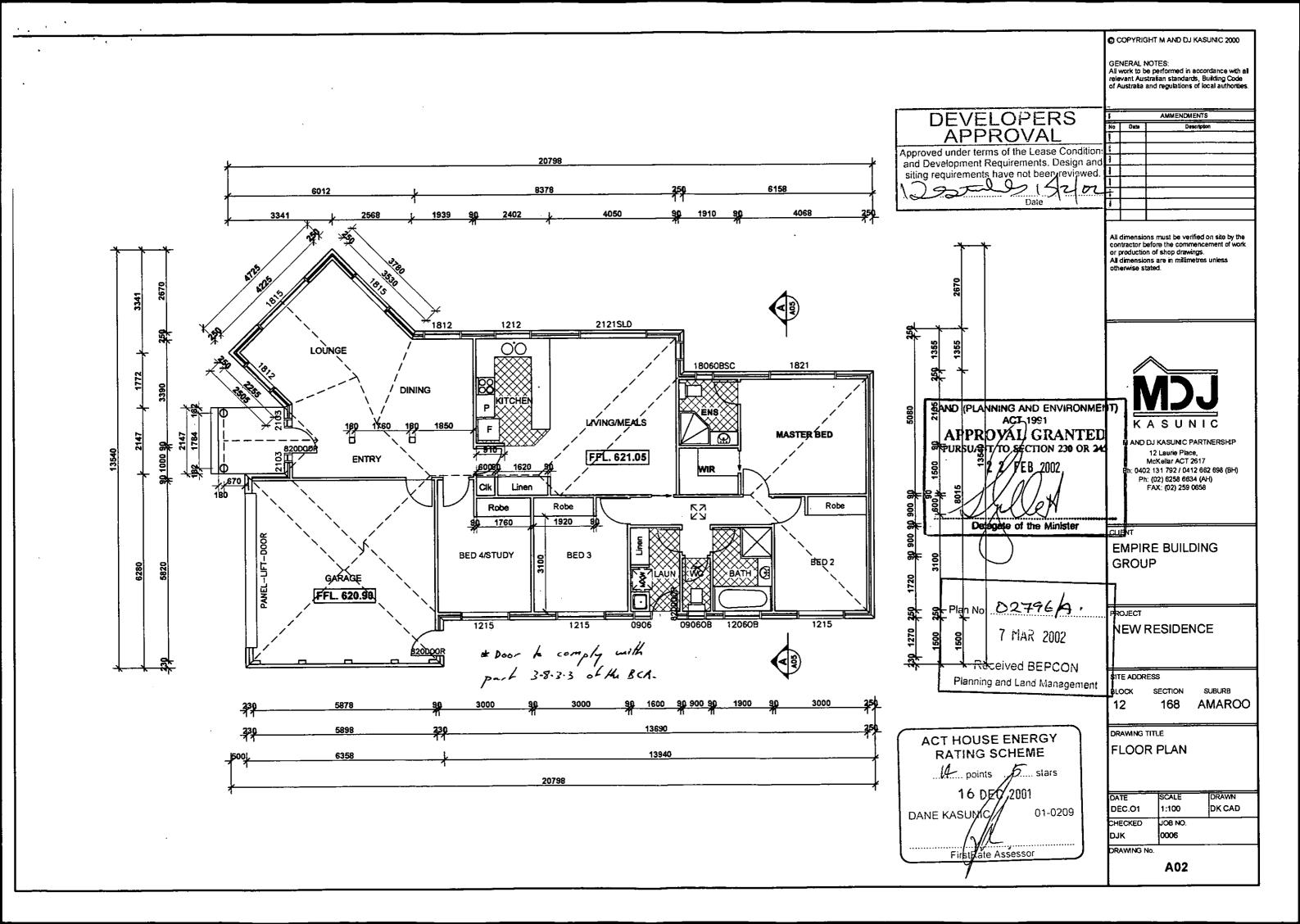
DRAWING TITLE

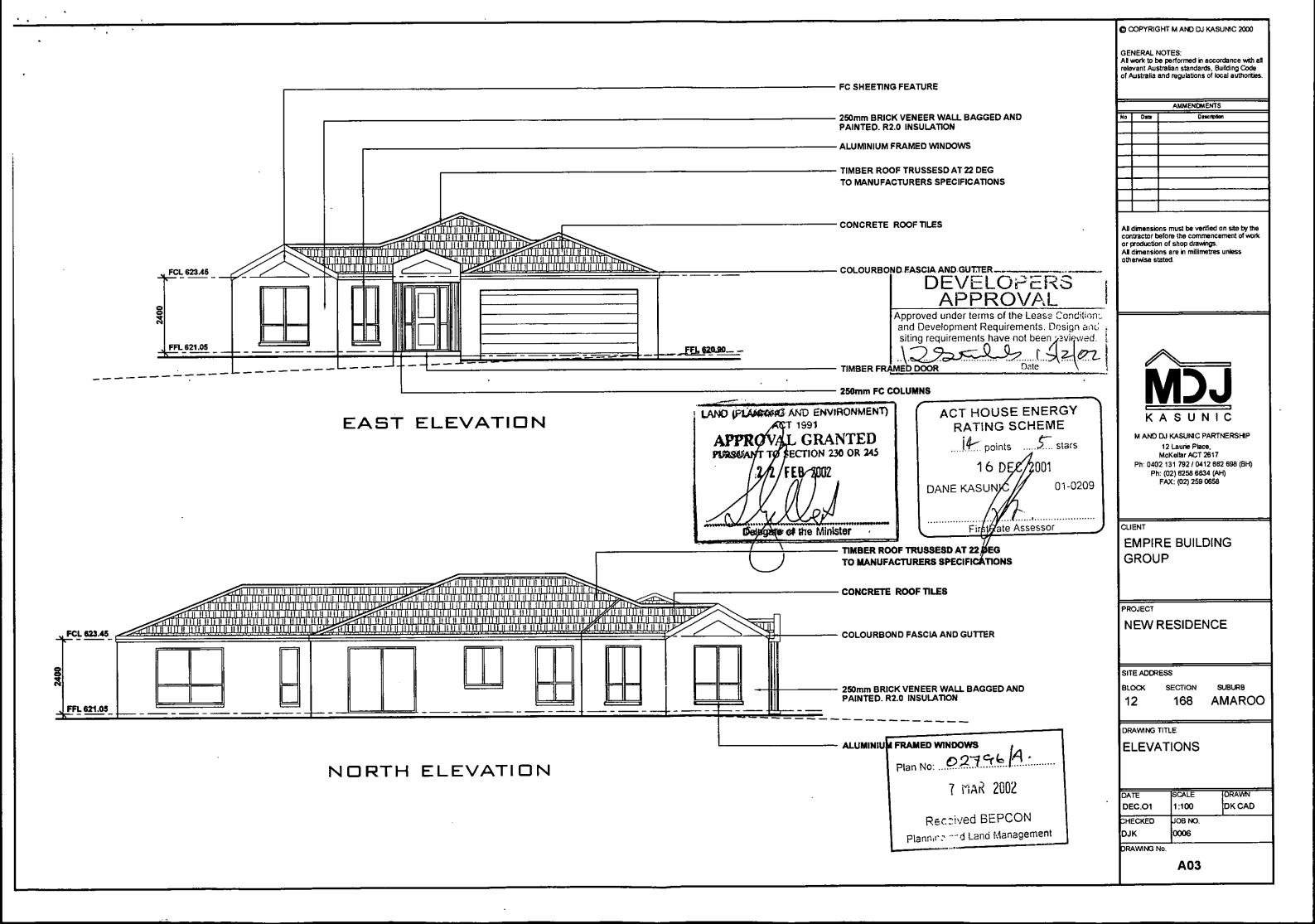
PROPOSED SITE PLAN

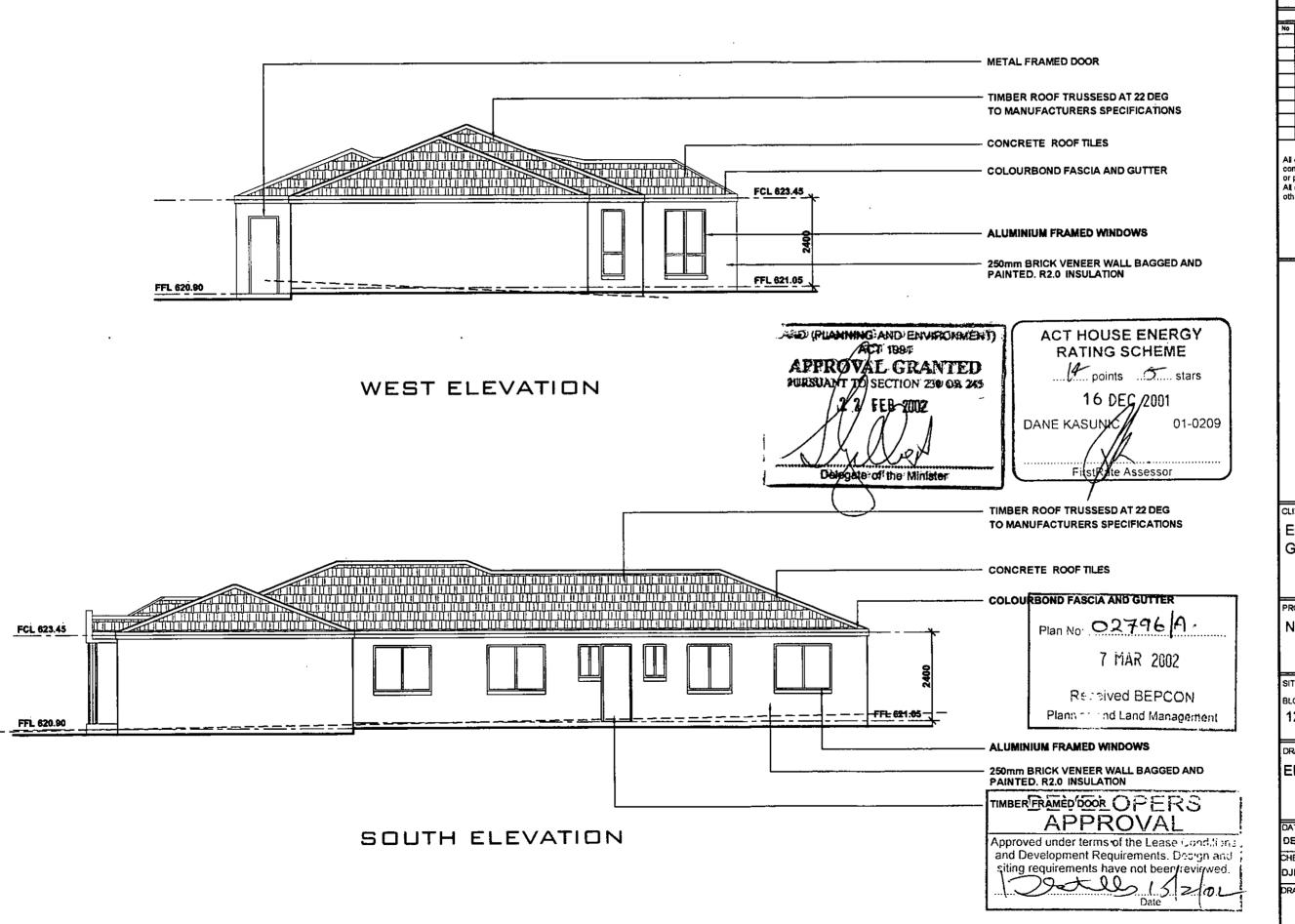
DATE	SCALE	DRAWN
DEC.O1	1:200	DK CAD
CHECKED	JOB NO.	
DJK	0006	

DRAWING No.

A01







COPYRIGHT M AND DJ KASUNIC 2000

GENERAL NOTES:

All work to be performed in accordance with all relevant Australian standards, Building Code of Australia and regulations of local authorities.

AMMENDMENTS

All dimensions must be verified on site by the contractor before the commencement of work All dimensions are in millimetres unless



M AND DJ KASUNIC PARTNERSHIP 12 Laurie Place, McKellar ACT 2617 Ph: 0402 131 792 / 0412 662 698 (BH) Ph: (02) 6258 6634 (AH) FAX: (02) 259 0658

CLIENT

EMPIRE BUILDING GROUP

**NEW RESIDENCE** 

SITE ADDRESS

RICCK 12

SECTION SUBURB **AMAROO** 168

DRAWING TITLE

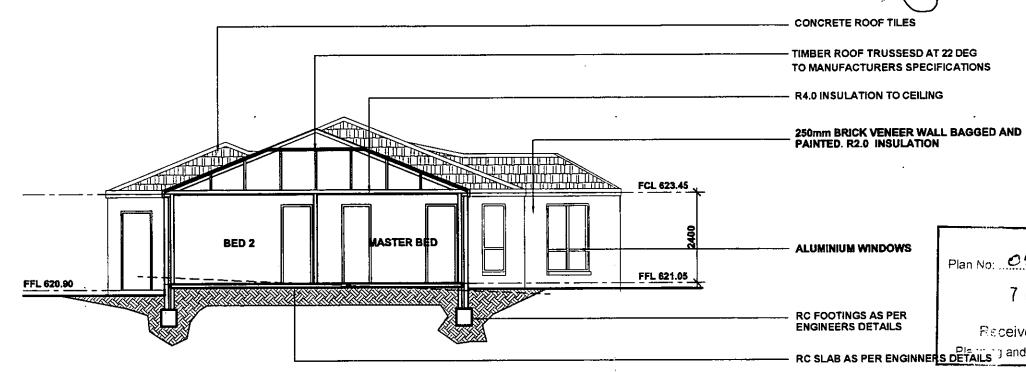
**ELEVATIONS** 

1:100 DK CAD DEC.O1 CHECKED JOB NO DJK 10006

DRAWING No.

A04





SECTION A-A

Plan No: 02796A.

7 MAR 2002

Received BEPCON

RC SLAB AS PER ENGINNERS DETAILS 3 and Land Management

ACT HOUSE	<b>ENERGY</b>
RATING S	CHEME

14 points 5 stars

16 DEC/2001

DANE KASUNIØ

01-0209

FirstRate Assessor

COPYRIGHT M AND DJ KASUNIC 2000

GENERAL NOTES:

All work to be performed in accordance with all relevant Australian standards, Building Code of Australia and regulations of local authorities.

AMMENDMENTS				
No	Date	Description		

All dimensions must be verified on site by the contractor before the commencement of work or production of shop drawings.
All dimensions are in millimetres unless



M AND DJ KASUNIC PARTNERSHIP 12 Laurie Place, McKellar ACT 2617 Ph: 0402 131 792 / 0412 662 698 (BH)
Ph: (02) 6258 6634 (AH)
FAX: (02) 259 0658

CLIENT

**EMPIRE BUILDING GROUP** 

PROJECT

**NEW RESIDENCE** 

SITE ADDRESS

BLOCK 12

SUBURB 168 AMAROO

DRAWING TITLE

SECTION

DEC.O1 1:100 DK CAD CHECKED JOB NO. 0006 DJK

DRAWING No.

A05

WORK AS EXECUTED

SW TIE 1.0 DEPTH 1.3 CH 9.6 SEWER TIE 7.7 DEPTH 1.9 CH 20.3 90 & UPVC-SW 5 DP WATER 7-1, I.O IS NOTE 12 E. J INGLEWOOD DP 2.5 M EASEMENT Drainage Plan No. 106307

### PLAN OF SANITARY DRAINAGE

For EMPIRE BUILDING GROUP

Block 12

Section 168 GUNGAHLIN

Scale 1: 200

All work must be carried out in conformity with the Canberra Sewerage And Water Supply Regulations

Designed to as 3500

#### REFERENCE

D.T.	Disconnector Trap	1.	W. CLOSET	(	2
E.J.	Expansion Joint	2.	BATH	(	์ 1
E.V.	Educt Vent	3.	BASIN	(	2
F.W.	Floor Waste	4.	SHOWER	(	2
I.C.	Inspection Chamber	5.	SINK	(	1
I.O.	Inspection Opening	6.	TROUGH	(	1
J.U.	Jump Up	7.	URINAL	(	
M.H.	Man Hole	8.	CLEANERS SINK	( .	_
O.R.G.	Overflow Relief Gully	9.	BIDET	(	_
S.V.P.	Soil Vent Pipe	11.	DISHWASHER	( .	-
U.P.V.C.	Unplasticised Polyvinyl Chloride	12.	<b>WASHING MACHINE</b>	(	- 1
V.C.P.	Vitrified Clay Pipe	13.	GLASS WASHER	(	- 1
V.P.	Vent Pipe			VIII.0	

#### NOTES:

- 1. Drains to be laid shown in BLUE lines.
- 2. Existing drains shown in GREEN lines.
- 3. Existing drains 'X'ed in RED to be abolished to approval.
- 4. Drains to be supported on or from solid ground.
- Copper pipes to be in accordance with AS.1432 Table 2 Type B tubes.
   U.P.V.C. drains including stacks to be constructed in accordance with AS 2032
   Drains under buildings must be retested. If test fails drains must be replaced.
   Connection to ACTEW mains by ACTEW at contractors expense.

- 9. Sewer tie to be located on site before commencing any work.
- 10. This plan to be read in conjunction with approved Architectural plans and Specifications.
- 11. ORG levels to be in accordance with AS3500.2 clause 4.6.6.6 & 4.6.6.7.
- 12. I.O. at Property Boundary to be raised to ground level. See Plumbing Note 3.
- 13. Provide and install approved fire stop collars to all upvc penetrations of fire rated walls and floors.

CHECKED BY

Designed by BIRD MOORE & PARTNERS

Drawn: 2/02

Ref: R261/D235